

WHEELBARROW AND LADDER HANGER | PSM-1R INSTRUCTIONS

WWW.RACORSTORAGESOLUTIONS.COM

TOOLS REQUIRED



Phillips driver



1/8" Drill bit



Drill

PARTS LIST

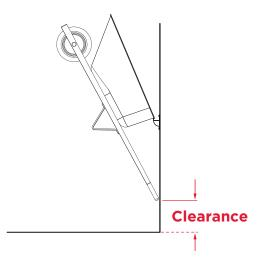


x1 Bracket

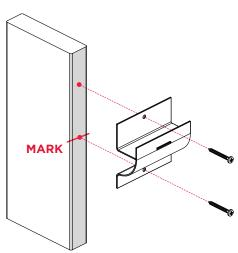
x2 2" (5 cm) wood screws

WARNING

Please read installation instructions carefully prior to installing. Before using the product thoroughly test the fully-weighted product (with equipment in place) to ensure the product has been installed properly. Do not allow children to play on product. ITW Brands is not responsible for any damage resulting from improper installation, overloading or product failure.



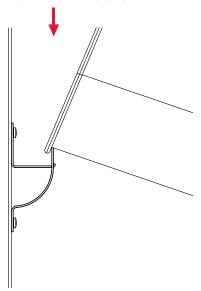
1 Verify the height of the hook is at a convenient location and that the wheelbarrow or ladder has adequate clearance once hanging.

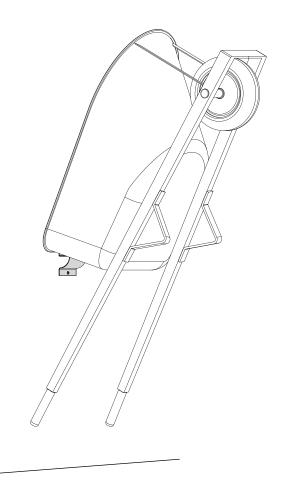


2 Position the bracket on the wall with enough ceiling and floor clearance for the wheelbarrow or ladder. Make sure the rack is level.

Mark holes through rack mounting plate, drill 1/8" pilot holes and install screws into stud. Tighten screws firmly.

LIP OF WHEELBARROW OR LADDER RUNG





A USING THE BRACKET

The bracket can hold a wheelbarrow or ladder. Simply place the back of the wheelbarrow or the rung of the ladder in recess of the bracket.

B WHEELBARROW PLACEMENT

The wheelbarrow is held in place against the lip of the bracket by the arms of the wheelbarrow pushing out against the wall. A ladder may simply be held up by one of its rungs.

Limited Warranty: These products are sold "as is" without any express or implied warranties. ITW Brands' sole liability, if any, shall be to replace this product or refund the purchase price. The performance of these products is subject to variable conditions and maximum load ratings are shown for comparison purposes only.

PSM-1R

Made in China

ITW Brands, A division of Illinois Tool Works Inc. 955 National Parkway, Suite 95500 Schaumburg, IL 60173 800-783-7725 www.RacorStorageSolutions.com Email: racorcs@itwbrands.com

© 2011 Illinois Tool Works Inc.

Racor and Racor logo are registered trademarks of Illinois Tool Works Inc.

racor

Thank you for purchasing this product. Racor storage and organizational solutions will inspire and put you back in control of your space. Racor has the largest variety of solutions to organize and store bikes, sports equipment, lawn and garden supplies, bulky items like ladders and totes, and clutter items like tools. Please visit

www.RacorStorageSolutions.com for other great organizational products.